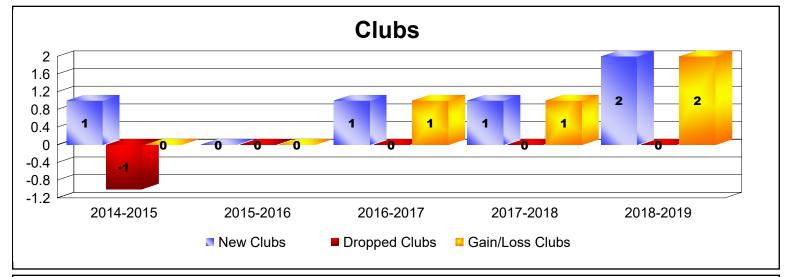
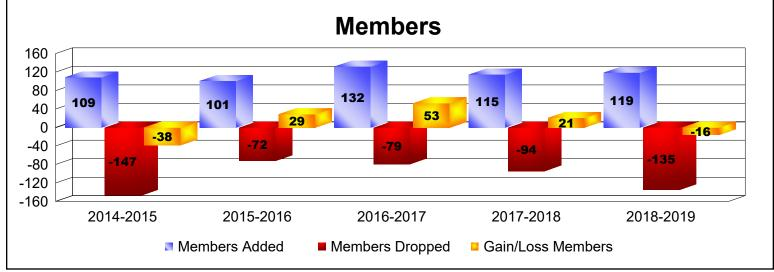
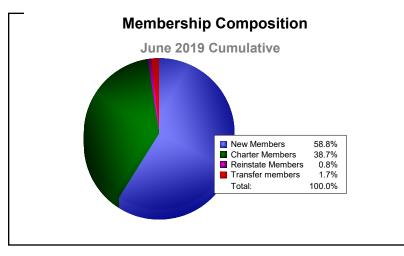
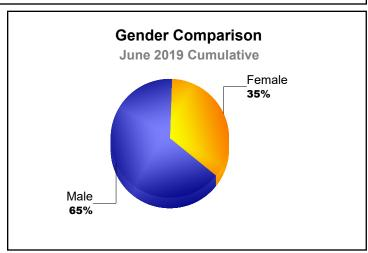
District 129 As of June 2019 Cumulative

Year	New Clubs	Dropped Clubs	Gain/ Loss Clubs	New Members	Charter Members	Reinstate Members	Transfer Members	Total Member Added	Total Members Dropped	Gain/ Loss Members
2014-2015	1	-1	0	81	22	2	4	109	-147	-38
2015-2016	0	0	0	99	1	0	1	101	-72	29
2016-2017	1	0	1	107	24	1	0	132	-79	53
2017-2018	1	0	1	82	32	0	1	115	-94	21
2018-2019	2	0	2	70	46	1	2	119	-135	-16
Average	1	0	1	88	25	1	2	115	-105	10









MBR0065 Page 1 of 1 10/23/2019 1:29:17PM